# TANGO EMAIL REDEMPTION GUIDE



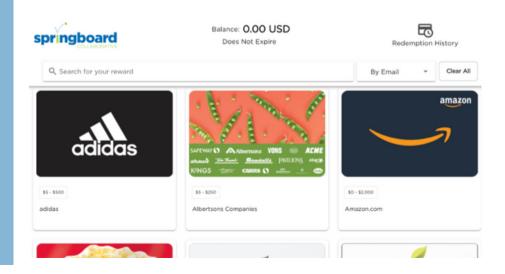
Here are the steps to follow if your child has received a Tango Rewards Email, which will be delivered approximately 2 weeks after the end of your Springboard program. To redeem your reward, follow these steps below. Please redeem your child's reward within 3 months of receiving it!

## Step 1: Check Your Email



## **Step 2: Scroll Through Your Options**

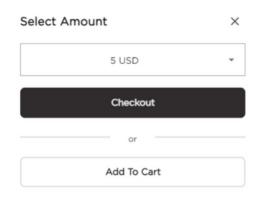
The link takes you to your own Tango rewards website where you can redeem your student's rewards for different gift cards. We encourage families to select gift card options together with their Springboard students.



#### Step 3: Choose Your Gift Card

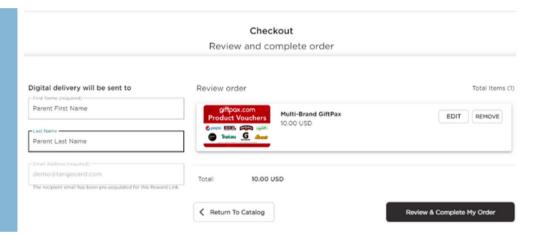
Click on a gift card, choose an amount to put on it, and click "Add to Cart" or "Checkout."

Hint: You can split your amount into multiple gift cards! Select an amount less than your child's reward, click "Add to Cart," and keep scrolling!



## **Step 4: Checkout**

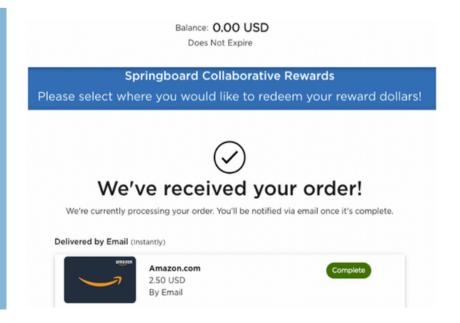
To finish, click "Cart" or "Checkout." Follow the steps to enter your name and email to receive your e-gift card. Complete and Review your order.



## **Step 5: Confirm and Redeem**

Look for an email with your e-gift card sent to the email address you entered in Step 5. You will receive a separate email for each e-gift card you redeem.

For example: If you chose an Amazon gift card, look for an email from noreply@tangocard.com with your Amazon gift card!



Questions or Problems? Please visit: help.tangocard.com