

### **Deletion & Substitution!**



We are going to say our Deletion & Substitution chant! Repeat the chant after me!

"It's Deletion & Substitution time!

We want to change the beginning, middle, and ending sounds! We want to make a new word."



Say one sentence at a time of the Deletion & Substitution chant and ask the students to repeat after you.



Let's practice our Deletion skills! When we delete the sounds in a word we take one sound away. Let's take /t/ out of our word today! The first word is tent. /t/ /e/ /n/ /t/. Without the /t/ we have /t/ /e/ /n/ = "ten".



Listen and watch as students think of the word. Provide support as needed.



Let's do another word we take away the /t/. The word is paint. What happens if we take away the /t/?



Listen and watch as students think of the word. Provide support as needed.





Yes! The new word is p/a/n = pain. Smart work!



Correction Routine: If any students make an error, have the whole group watch as you model.

My turn: Say the word. Say the individual sounds in the word while tapping your fingers.

Your turn: Have students repeat. Addressing the whole group, rather than providing individual corrections, allows all students additional practice which will further develop their skill.

### Introduce the sounds! \_\_\_\_





- U is used in open syllables to make the long u sound.
- E-w is used anywhere and can also be used at the end of a word.
- U-i is used in the middle of words.
- E-u is used beginning and used in the middle of words.

cupid spew fluid feud 
$$|k|/\bar{u}/|p|/\bar{t}/$$
  $|s|/p|/\bar{u}/$   $|f|/|l/|\bar{u}/|d/$   $|f|/|\bar{u}/|d/$   $|f|/|\bar{u}/|d/$   $|f|/|\bar{u}/|d/$   $|f|/|\bar{u}/|d/$ 





SAY

Learning new sounds is so cool! Repeat our chant after me! "It's time to learn new sounds! We use the sound rule to help us read!"



Say one sentence at a time of the Introduce the Sound chant and ask the students to repeat after you.



SAY

Let's learn a super cool new rule today!



DO

Pull out the Sound Letter cards that make a long u sound (u, ew, ui, eu).



SAY

Today, we'll look at decoding and spelling words with the long u - all of the spellings. Let's review each of these spellings and all our cards.



DO

Flip through and review all the sound spelling cards students have learned so far. (Sound Letter Cards: a, e, i, o, u, wh, sh, ch, ng, ck, ph, qu, ai, ay, ee, ea, igh, c, g, oa, oe, gu, ar, eigh, ei, ey, er, y, ie, ir, y\_e, or, ow, ou, ough, ur, ew, ui, eu)



Remember, so many ways to make a long u sound!



### Blend the sounds! \_\_\_\_



Blending sounds helps us read the words smoothly! Repeat our chant after me!



"It's time to blend the sounds!

It's time to blend the sounds to help us read the words smoothly!"



Say one sentence at a time of the Blend the Sounds chant and ask the students to repeat after you.



Let's practice blending the sounds in some words today!



When we blend the sounds in words, it helps us read the words smoothly. Let's try it.



Point to the word disturb.



What spelling patterns do you see? I see an r controlled vowel, u-r that says /er/. What does u-r say?



Listen as students tell you /er/.

DO



SAY

Let's sound it out.  $\frac{d}{i} \frac{|f|}{|s|} \frac{|f|}{|er|} \frac{|f|}{|b|} = \text{"disturb"}$ .

 $\square$ 

DO

Point to the next word, spew.

What do you see?

SAY

,

DO DO

Pause and let students talk about what they see.

SAY

I see e-w. Work with your neighbor and figure out how we read this word!

**Y** 

DO

Offer support as necessary. Take notes on the students that can accurately blend and students that may need reteaching and/or additional support.

•••

SAY

Yes! The word is /s//p//u/ ="spew". Smart blending!



#### Read the words!



When we practice reading the words, it can help us read the words faster and faster. This helps us learn to read smoothly like when we are speaking! Repeat our chant after me!

"It's time to read the words!

It's time to read the words, so we can read smoothly, like we are speaking!"



Say one sentence at a time of the Read the Words chant and ask the students to repeat after you.



Let's practice reading words today!

We are going to read the words. When we practice reading the words, it helps us read faster and faster. This helps us focus on what we can learn from the words. Let's read a short text today. It's a short silly story.



Display the text.



Human crews have been to the moon a few times.

They cruised up with tools.

The tools helped them work on the moon.

The crew used the tools to pick up rocks and dust in tubes.

They tried not to disturb things too much.

They didn't want to start a feud.

Crews flew home.



SAY

When we read these words, we look to see what spelling pattern it uses so we know what vowel sound to make. This unit, we've been practicing reading words with the long u sound using all the different spelling patterns. This text uses all of them as well as the high frequency words you've learned. Let's read this text first to read it and see what's happening in this short story.



DO

Point to the words and read it together. Help students decode as necessary. Pay attention to students who need a little extra support.



SAY

Now that we've read it once. Let's read it again and talk about what long u spelling patterns we see! What are all the ways to make the long i sound?



Record students ideas. Then, read the text again and sort all the long u words according to rule.



CVCe - tubes, used ew- few, crew, flew ui - cruised Eu - feud open syllable - human r controlled u - disturb



So many ways to make the long u sound! Look at everything you've learned! Those brains are growing!

### Decode the words!



Decoding is when you break up the sounds in a word and read each sound one at a time. Then you blend the sounds together to read the word! Repeat our chant after me!

"It's time to decode the sounds in the words! It's time to decode the sounds in the words so we can read the words!"



Say one sentence at a time of the Decode the Words chant and ask the students to repeat after you.



Let's practice decoding the sounds in words today!



SAY

We are going to decode the words. Remember decoding is when you break up the sounds in a word and read each sound one at a time. Then you blend the sounds together to read the word! When we decode the sounds in words, it helps us read the words correctly. Look at our words for today.



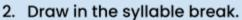
Point to the words.


#### Follow this routine:



SAY

1. Underline any letters that go together. Put dots under your vowels.





- 4. Name any phonetic rules that help with pronunciation.
- 5. Try reading it. Is it right? If not, try another pronunciation.



Partner students.



You and your partner work together to decode these words (lurk, Andrew, feud, fluid, cupid). I'll be by to listen. Use your Double Decker Elkonin Boxes.

SAY





Listen as students decode the word. Take notes on the students that can accurately articulate the sounds and read the word and students that may need reteaching and/or additional support.



Excellent work applying our new rule to decoding words today!



NOTE: If the "Read the Words" section goes long, you can skip "Decode the Words" for today so that you have enough time to take the Formative Assessment.



**Correction Routine**: If any students make an error, have the whole group watch as you model.

My turn: Say the word. Say the individual sounds in the word while tapping your fingers.

Your turn: Have students repeat. Addressing the whole group, rather than providing individual corrections, allows all students additional practice which will further develop their skill.

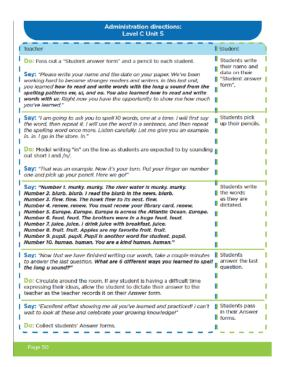


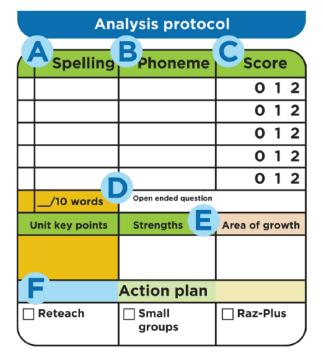
### Spell the words!



#### Level C Unit 5 Formative Assessment:

- Administer the Level C Unit 5 Formative Assessment, Follow the directions to administer the Formative Assessment for Level C, Unit 5.
- After administering the Level C, Unit 5 Formative Assessment, use the data analysis guidance to plan for targeted instruction based on your students' strengths and areas of improvement with concepts and skills explored in this unit.







### High Frequency Words! —

#### Level C Unit 5 High Frequency Words:



- Given that you need to administer Level C, Unit 5 Formative Assessment, there is no new HFW.
- If you have time, review previously taught words.

#### **High Frequency Word List:**

- there
- who
- two

where